



Nº1 January-March 2022









# Statistical bulletin «Turkic Economic Outlook» contains main macroeconomic indicators in January-March 2022.

-----

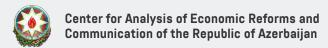
All countries are listed in alphabetical order.

The statistical bulletin covers member states of the Organization of Turkic States.

-----

This Statistical Bulletin is a publication of the Center for Analysis of Economic Reforms and Communication of the Republic of Azerbaijan (CAERC).

All enquiries, comments and suggestions should be addressed to: info@ereforms.gov.az



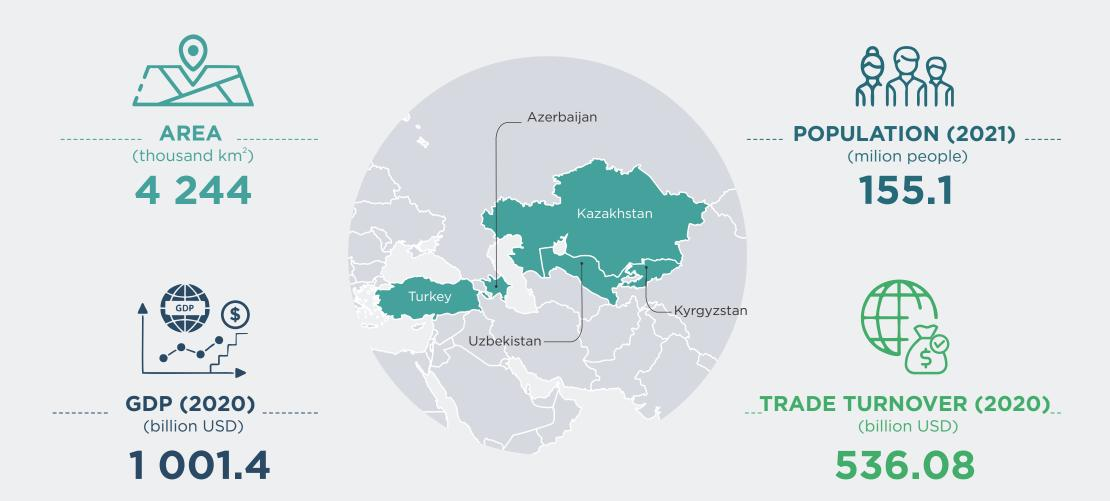
THE ORGANIZATION OF TURKIC STATES' MEMBERS: OVERVIEW	
General Overview of the Organization of Turkic States' Members	5
The Share of the Organization of Turkic States' Members in the World	6
Comparison of GDP Growth for the Members of the Organization of Turkic States	7
THE ORGANIZATION OF TURKIC STATES' MEMBERS: MAIN MACROECONOMIC INDICATORS	
Azerbaijan	9
Kazakhstan	10
Kyrgyzstan	11
Turkey	12
Uzbekistan	13




**SECTION A: OVERVIEW** 

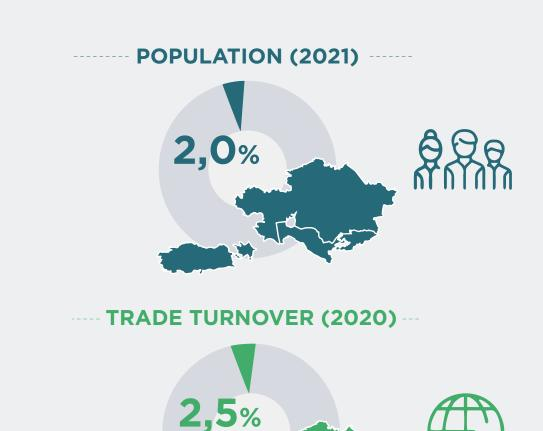
# GENERAL OVERVIEW OF THE ORGANIZATION OF TURKIC STATES' MEMBERS

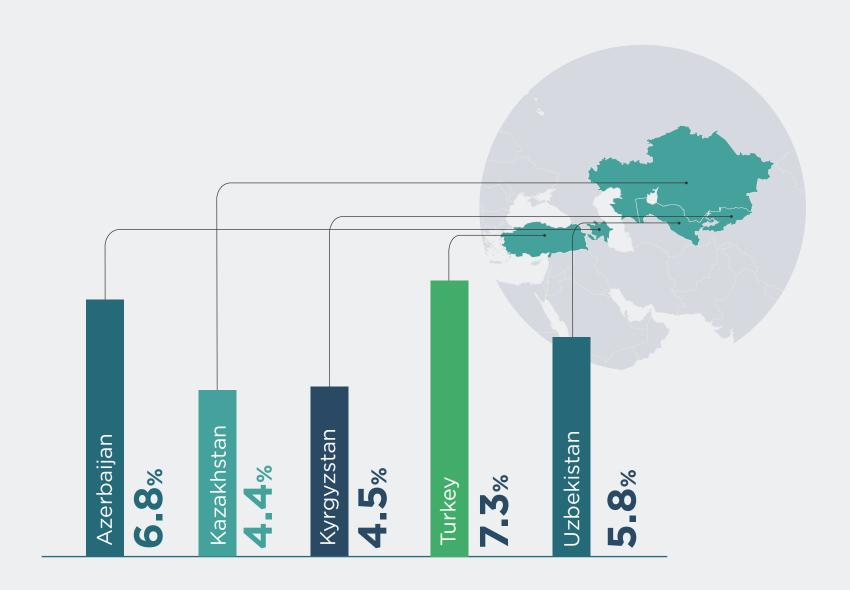














# **SECTION B: MAIN MACROECONOMIC INDICATORS**

for the 1<sup>st</sup> quarter, 2022

# AZERBAIJAN: MAIN MACROECONOMIC INDICATORS (January-March 2022)



Exchange rate: 1 USD = 1.70 AZN



#### **ECONOMIC GROWTH**



GDP (17 668.8 mln \$)

个6.8%



INDUSTRIAL PRODUCTION (12 109.3 mln \$)

**↑** 3.9%



AGRICULTURAL PRODUCTS (678.3 mln \$)

**↑** 3.4%

#### **FOREIGN TRADE**



#### **FINANCE**



INVESTMENTS DIRECTED TO FIXED CAPITAL (1 435.7 mln \$)





BANK ASSETS\* (23 337.2 mln \$)

**†** 22.0%

#### **STATE BUDGET**



INCOME OF STATE BUDGET (4 123.3 mln \$)

**1** 22.2%



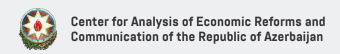
EXPENDITURE OF STATE BUDGET (3 311.5 mln \$)

**1.9**%

The figures in percent show a change in the first quarter of 2022 compared to the same period last year. The figures in dollar terms cover the actual figures for the first quarter of 2022.

<sup>\*</sup> Calculated on the basis of the conversion of the national currency to the US dollar at the exchange rate as of the last day of the 1st quarter of the relevant years.


### **KAZAKHSTAN:** MAIN MACROECONOMIC INDICATORS (January-March 2022)



Exchange rate: 1 USD = 455.7 KZT



#### **ECONOMIC GROWTH**



**GDP** (41 258.5 mln \$)



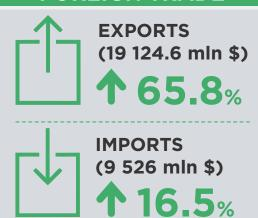
INDUSTRIAL PRODUCTION (25 537.0 mln \$)

5.8%



**AGRICULTURAL PRODUCTS** (1 536.8 mln \$)

#### **FOREIGN TRADE**



TRADE BALANCE

+9 598.6 mln \$

#### **FINANCE**



**INVESTMENTS DIRECTED** TO FIXED CAPITAL (4 966.2 mln \$)



**BANK ASSETS\*** (80 397.9 mln \$)

#### **STATE BUDGET**



**INCOME OF** STATE BUDGET (10 477.4 mln \$)



**EXPENDITURE OF** STATE BUDGET (9 659.1 mln \$)

The figures in percent show a change in the first quarter of 2022 compared to the same period last year. The figures in dollar terms cover the actual figures for the first quarter of 2022.

<sup>\*</sup> Calculated on the basis of the conversion of the national currency to the US dollar at the exchange rate as of the last day of the 1st quarter of the relevant years. 10

## **KYRGYZSTAN:** MAIN MACROECONOMIC INDICATORS (January-March 2022)



Exchange rate: 1 USD = 84.794 KGS

#### **ECONOMIC GROWTH**



INDUSTRIAL PRODUCTION (951.6 mln \$)

**GDP** (1720.3 mln \$)



**AGRICULTURAL PRODUCTS** (420.0 mln \$)

#### **FOREIGN TRADE**



(1 741.6 mln \$)

TRADE BALANCE

-1 374.5 mln \$

#### **FINANCE**



**INVESTMENTS DIRECTED** TO FIXED CAPITAL (176.0 mln \$)



**BANK ASSETS\*** (4 043.2 mln \$)

#### **STATE BUDGET**



**INCOME OF** STATE BUDGET (702.6 mln \$)



**EXPENDITURE OF** STATE BUDGET (622.4 mln \$)

The figures in percent show a change in the first quarter of 2022 compared to the same period last year. The figures in dollar terms cover the actual figures for the first quarter of 2022.

<sup>\*</sup> Calculated on the basis of the conversion of the national currency to the US dollar at the exchange rate as of the last day of the 1st quarter of the relevant years. 11



Exchange rate: 1 USD = 13.95 TRY



#### **ECONOMIC GROWTH**



**GDP** (179 800 mln \$)

**个** 7.3%



INDUSTRIAL PRODUCTION (52 058.5 mln \$)

**7** 7.4%



#### **FOREIGN TRADE**





-26406 mln \$

#### **FINANCE**



**INVESTMENTS DIRECTED** TO FIXED CAPITAL (52 229.2 mln \$)

Gross fixed capital formation in chain linked volume index's percentage



**BANK ASSETS\*** (695 440 mln \$)

### **STATE BUDGET**



**INCOME OF** STATE BUDGET (43 191.7 mln \$)



**EXPENDITURE OF** STATE BUDGET (40 983.2 mln \$)

The figures in percent show a change in the first guarter of 2022 compared to the same period last year. The figures in dollar terms cover the actual figures for the first quarter of 2022.

<sup>\*</sup> Taking into account currency fluctuations in the TL / Dollar exchange rate, the change in total assets is given by both the dollar and the local currency. 12

## **UZBEKISTAN:** MAIN MACROECONOMIC INDICATORS (January-March 2022)

**GDP** 

(14 526.8 mln \$)

5.8%



Exchange rate: 1 USD = 11 205.82 UZS

#### **ECONOMIC GROWTH**



INDUSTRIAL PRODUCTION (10 172.4 mln \$)



**AGRICULTURAL PRODUCTS** (2 987.2 mln \$)

#### **FOREIGN TRADE**



### **FINANCE**



**INVESTMENTS DIRECTED** TO FIXED CAPITAL (4 467.4 mln \$)



BANK **ASSETS\*** (39 447.1 mln \$)

#### STATE BUDGET

For the 1st quarter of 2021. Results for 2022 have not been announced yet.





**EXPENDITURE OF** STATE BUDGET

The figures in percent show a change in the first quarter of 2022 compared to the same period last year. The figures in dollar terms cover the actual figures for the first quarter of 2022.

<sup>\*</sup> Calculated on the basis of the conversion of the national currency to the US dollar at the exchange rate as of the last day of the 1st quarter of the relevant years. 13



- Agency for Strategic planning and reforms of the Republic of Kazakhstan, Bureau of National statistics. (2022, April 15). Socio-economic development of the Republic of Kazakhstan. Retrieved April 30, 2022, from https://stat.gov.kz/edition/publication/month
- Agency for Strategic planning and reforms of the Republic of Kazakhstan, Bureau of National statistics. (2022, May 16). Socio-economic development of the Republic of Kazakhstan. Retrieved May 20, 2022, from https://stat.gov.kz/edition/publication/month
- Banking Regulation and Supervision Agency of the Republic of Turkey. (2022). *Monthly Banking Sector Data (Basic Analysis)*. Retrieved May 20, 2022, from https://www.bddk.org.tr/BultenAylik/en
- Central Bank of the Republic of Azerbaijan. (2022). *Overview of the banking sector as of 31 March 2022*. Retrieved May 20, 2022, from <a href="https://uploads.cbar.az/assets/771e0254bd02ec16d1572be9a.pdf">https://uploads.cbar.az/assets/771e0254bd02ec16d1572be9a.pdf</a>
- Ministry of Treasury and Finance of the Republic of Turkey. (2022, May 20). *Public Finance*. Retrieved May 22, 2022, from <a href="https://www.hmb.gov.tr/kamu-finansmani-istatistikleri">https://www.hmb.gov.tr/kamu-finansmani-istatistikleri</a>
- National Bank of Kazakhstan. (2022, April 29). *Information about owned capital, liabilities and assets*. Retrieved May 20, 2022, from <a href="https://nationalbank.kz/en/news/svedeniya-o-sobstvennom-kapitale/rubrics/1706">https://nationalbank.kz/en/news/svedeniya-o-sobstvennom-kapitale/rubrics/1706</a>
- National Bank of the Kyrgyz Republic. (2022). *Banking statistics*. Retrieved May 16, 2022, from https://www.nbkr.kg/index1.jsp?item=1484&lang=ENG
- National Statistical Committee of the Kyrgyz Republic. (2022a). Finance Official Statistics Statistics of the Kyrgyz Republic. Retrieved May 16, 2022, from <a href="http://www.stat.kg/en/statistics/finansy/">http://www.stat.kg/en/statistics/finansy/</a>
- National Statistical Committee of the Kyrgyz Republic. (2022, April 12). *Macroeconomic indicators in January-March 2022*. Retrieved April 20, 2022, from <a href="http://www.stat.kg/en/statistics/finansy/">http://www.stat.kg/en/statistics/finansy/</a>



- O`zbekiston Respublikasi "Ochiq Budget" Portali. (2022a). *Исполнение доходов государственного бюджета по 2021 годам*. Retrieved June 1, 2022, from <a href="https://openbudget.uz/en/incomesView">https://openbudget.uz/en/incomesView</a>
- O`zbekiston Respublikasi "Ochiq Budget" Portali. (2022b). *Pacxod гос. бюджета 2021 годам*. Retrieved June 1, 2022, from <a href="https://openbudget.uz/en/outcomesView">https://openbudget.uz/en/outcomesView</a>
- The Central Bank of the Republic of Uzbekistan. (2022, April 28). *Main performance indicators of banks*. Retrieved April 30, 2022, from <a href="https://cbu.uz/en/statistics/bankstats/637480/">https://cbu.uz/en/statistics/bankstats/637480/</a>
- The State Committee of the Republic of Uzbekistan on Statistics. (2022). *Uzbekistan by the numbers*. Retrieved May 20, 2022, from <a href="https://stat.uz/en/">https://stat.uz/en/</a>
- The State Committee of the Republic of Uzbekistan on Statistics. (2022b, April 21). *Dynamics of foreign trade structure (for January-March 2022, million US dollars)*. Retrieved April 30, 2022, from <a href="https://stat.uz/en/press-center/news-of-committee/20620-dynamics-of-foreign-trade-structure-for-january-march-2022-million-us-dollars">https://stat.uz/en/press-center/news-of-committee/20620-dynamics-of-foreign-trade-structure-for-january-march-2022-million-us-dollars</a>
- The State Committee of the Republic of Uzbekistan on Statistics. (2022c, May 19). Socio-economic situation in the Republic of Uzbekistan. Retrieved May 22, 2022, from <a href="https://stat.uz/en/quarterly-reports/21530-2022-eng">https://stat.uz/en/quarterly-reports/21530-2022-eng</a>
- The State Statistical Committee of the Republic of Azerbaijan. (2022, April 15). *Monthly Macroeconomic Indicators*. Retrieved April 30, 2022, from <a href="https://www.stat.gov.az/news/macroeconomy.php?page=2">https://www.stat.gov.az/news/macroeconomy.php?page=2</a>
- The State Statistical Committee of the Republic of Azerbaijan. (2022, May 17). *Monthly Macroeconomic Indicators*. Retrieved May 20, 2022, from <a href="https://www.stat.gov.az/news/macroeconomy.php?page=1">https://www.stat.gov.az/news/macroeconomy.php?page=1</a>
- Turkish Statistical Institute (TURKSTAT). (2022, April 29). *Foreign Trade Statistics*. Retrieved April 30, 2022, from <a href="https://data.tuik.gov.tr/Bulten/Index?p=Foreign-Trade-Statistics-March-2022-45538&dil=2">https://data.tuik.gov.tr/Bulten/Index?p=Foreign-Trade-Statistics-March-2022-45538&dil=2</a>
- Turkish Statistical Institute (TURKSTAT). (2022b, May 31). *Quarterly Gross Domestic Product, Quarter I: January March*, 2022. Retrieved May 31, 2022, from <a href="https://data.tuik.gov.tr/Bulten/Index?p=Quarterly-Gross-Domestic-Product-Quarter-I:-January---March,-2022-45549&dil=2">https://data.tuik.gov.tr/Bulten/Index?p=Quarterly-Gross-Domestic-Product-Quarter-I:-January---March,-2022-45549&dil=2</a>

Responsible for the issue: AMINA BAYRAMOVA

Design: ELVIRA ZEYNALOVA

AZ 1073, Baku, Yasamal district, G. Khalilov str., 47 Tel.: (+994) 12 521 25 35 info@ereforms.gov.az

www.ereforms.gov.az